GROUND RESISTANCE TESTERS

MULTIFUNCTION



closed



6471





MODEL 6471

Test ground resistance without the need of auxiliary rods or with the 3- and 4-Point methods











GROUND RESISTANCE MEASUREMENT USING 2 PROBES

For systems with parallel ground connections, Models 6471 and 6472 are capable of accurately measuring a ground resistance using probes only. This method involves placing 2 probes around the ground conductor to be tested and connecting them each to the instrument. One probe injects a known signal (32 V/1611 Hz) while the other probe measures the current circulating in the loop. This method saves considerable time when ground testing because it is no longer necessary to set up auxiliary rods or to disconnect the ground connector.

PRODUCT INCLUDES

CAT. #2135.48 MODEL 6471 (without probes)

Carrying bag, (110/240) V power adapter with US power cord, optical USB cable, rechargeable NiMH battery, and a USB drive with DataView® software, ground tester workbook and user manual.

CAT. #2135.49 MODEL 6471 (with probes)

Carrying bag, set of (2) SR182 current probes, (110/240) V power adapter with US power cord, optical USB cable, rechargeable NiMH battery, and a USB drive with DataView® software, ground tester workbook and user manual.

KIT SHOWN 300 FT KIT: CAT. #2135.50

Carrying bag for kit, (2) 300 ft color-coded (red/blue) leads on spools,

(2) 5 ft color-coded (red/blue) leads, (2) 100 ft hand-tied color-coded (green/black) leads, set of (2) SR182 current probes, (110/240) V power adapter with US power cord, optical USB cable, (4) T-shaped auxiliary ground electrodes, set of (5) spaded lugs, 100 ft tape measure, rechargeable NiMH battery, and a USB drive with DataView® software, ground tester workbook and user manual.



2 probes required to perform stakeless testing

L	

MODE

ELEGIRICAL	
2-	-Clamp Measurement
Range	(0.10 to 500) Ω
Resolution	(0.01 to 1) Ω
Measurement Frequency	Auto: 1611 Hz Manual: (128, 1367, 1611, or 1758) Hz
3-Point Measurement	
Danus (Auto Donning)	0.00 0 +0.00 0 1/0

3	3-Point Measurement
Range (Auto-Ranging)	$0.09~\Omega$ to $99.9~\text{k}\Omega$
Resolution	(0.01 to 100) Ω
Test Voltage	Nominal (16 or 32) Vrms user selectable
Resistance Measurement Frequency	(41 to 513) Hz automatic or user selectable
Test Current	Up to 250 mA
Accuracy	± 2 % of Reading + 1 ct @ 128 Hz

John Hesisuvity 4-1 oliit Wedsurchiefit		iouvity 4-1 onit inicaourcinicit
	Test Method	Wenner or Schlumberger selectable with automatic calculation in Ω -meters.
	Range (Auto-Ranging)	(0.01 to 99.9) kΩ; ρ max: 999 kΩm
	Resolution	(0.01 to 100) Ω
	Teet Voltage	(16 or 32) V usar calactable

Frequency	From (41 to 128) Hz selectable
Test Voltage	(16 or 32) V user selectable
Hesolution	(0.01 to 100) 12

External voltage measurement	
Range (Auto-Ranging)	(0.1 to 65) Vac/DC - DC to 440 Hz
Accuracy	± 2 % of Reading + 1 ct
Resistance Measurement (Bond Testing)	

Measurement Type	2-Pole (with lead resistance compensation) or 4-Pole (Kelvin sensing) user selectable.
Range (Auto-Ranging)	2-Pole (0.12 to 99.99) kΩ; 4-Pole (0.02 to 99.99) kΩ
Accuracy	± 2 % of Reading + 2 cts
Test Voltage	16 Vpc (+, - or auto polarity)
Test Current	Up to 250 mA max
Data Storage	

Memory Capacity	512 test results (64 kB)
Communication	Optically Isolated USB
Power Supply	9.6 V rechargeable battery pack (included)

Recharging Source (110 / 220) V, (50 / 60) Hz external charger with 18 Vpc, 1.9 A output

Consult factory for NIST Calibration prices

ACCESSORIES

REEL CADDY

CAT. #2135.85 Set of (2), for use with ground kit spools





MN82 CURRENT PROBE (2 mA to 10 Arms)

(2 mA to 10 Arms)



SR182 CURRENT PROBE (0.5 mA to 40 Arms) CAT. #2135.72



GROUND RESISTANCE TESTERS MULTIFUNCTION



closed

ELECTRICAL 2-Clamp Measurement

3-Point Measurement

Soil Resistivity 4-Point Measurement

6472

 $(0.1 \text{ to } 500) \Omega$

 $(0.01 \text{ to } 1) \Omega$ Auto: 1611 Hz

Manual: (128, 1367, 1611, or 1758) Hz

 $0.09~\Omega$ to $99.9~k\Omega$

 $(0.01 \text{ to } 100) \Omega$ Nominal (10, 16, 32 or 60) Vrms user selectable

(41 to 5078) Hz automatic or user selectable

Up to 250 mA

± 2 % of Reading + 1 ct @ 128 Hz

Wenner or Schlumberger selectable with

automatic calculation of test results in Ω -meters

 $(0.01 \text{ to } 99.9) \text{ k}\Omega; \rho \text{ max: } 999 \text{ k}\Omega \text{m}$

 $(0.01 \text{ to } 100) \Omega$

(10, 16, 32 or 60) V user selectable

From (41 to 128) Hz selectable







MODEL 6472

Use under difficult conditions such as the presence of high stray currents that normally affect accuracy











The Model 6472 provides an automated way to measure the value of the earth/ground using the Fall-of-Potential method and storing measurements.

PRODUCT INCLUDES

Carrying bag. (110/240) V power adapter with US power cord. optical USB cable, rechargeable NiMH battery, and a USB drive with DataView® software, ground tester workbook and user manual.

TEST KITS

6472 METER

300 ft Kit: CAT. #2135.53 500 ft Kit: CAT. #2135.54 (shown)

Refer to page 85 for Model 6472 Kit descriptions CAT. #2135.35, #2135.36 and #2135.37



2 probes required to perform stakeless testing



MODEL

Measurement Frequency

Range (Auto-Ranging)

Resistance Measurement

Range Resolution

Resolution

Test Voltage

Frequency **Test Current**

Accuracy

Test Method

Resolution

Test Voltage

Frequency

Consult factory for NIST Calibration prices.

Range (Auto-Ranging)

External Voltage Measurement		
Range (Auto-Ranging)	(0.1 to 65) Vac/dc - DC to 440 Hz	
Accuracy	± 2 % of Reading + 1 ct	
Resistano	ce Measurement <i>(Bond Testing)</i>	
Measurement Type	2-Pole (with lead resistance compensation) or 4-Pole (Kelvin sensing) user selectable.	
Range (Auto-Ranging)	2-Pole 0.12 Ω to 99.99 k Ω ; 4-Pole 0.02 Ω to 99.99 k Ω	
Accuracy	± 2 % of Reading + 2 cts	
Test Voltage	16 Vpc (+, - or auto polarity)	
Test Current	Up to 250 mA max	
Data Storage		
Memory Capacity	512 test results (64 kB)	
Communication	Optically Isolated USB	
Power Supply	9.6 V rechargeable battery pack (included)	
Recharging Source	(110 / 220) V, (50 / 60) Hz external charger with 18 V _{DC} , 1.9 A output	



SR182 CURRENT PROBE

(0.5 mA to 40 Arms) CAT. #2135.72



REEL CADDY

CAT. #2135.85 Set of (2), for use with ground kit spools



GROUND RESISTANCE TESTERS

MULTIFUNCTION

FEATURES

- · Ground Resistance testing using the 2-clamp method (no auxiliary rods needed)
- 2- and 4-Point Resistance/Continuity measurement (DC Resistance) with automatic polarity reversal
- · 3-Point Fall-of-Potential measurement with manual or automatic frequency selection
- 4-Point Soil Resistivity measurement with automatic calculation of Rho (o) and user selection of the Wenner or Schlumberger test method
- · 3-Point Earth Coupling measurement
- Manual and automatic frequency scan from (41 to 5078) Hz for optimum test accuracy in electrically noisy environments
- Selectable test voltage of (10, 16, 32 or 60) V up to 250 mA of test current (model dependent)
- · Auto Power OFF feature
- Automatic recognition of all electrode connections and their resistance value
- Stores up to 512 complete test results in internal memory
- Display with automatic backlight when entering a function
- Optically isolated USB communication cable included
- · Rechargeable NiMH batteries from wall charger or vehicle power (CAT. #2135.43 needed for vehicle power)
- Rugged dustproof and water-resistant field case (IP53 rated in closed position)
- · Grounding standards IEC 61557 parts 4 and 5 compliant
- Includes DataView®software for set up, data retrieval, real-time display, analysis, report generation and system configuration
- Can also be used for Continuity tests on bonding

2 probes required to perform stakeless testing.

LARGE FUNCTIONAL DISPLAYS

4-POINT-RESISTANCE



The 4-Point test shows lead connections, Continuity test results, test voltage and current.

3-POINT FALL-OF-POTENTIAL TEST



The 3-Point Fall-of-Potential test displays test lead connection, grounding rod resistance and test electrode resistances.

SCHLUMBERGER TEST



The Schlumberger test displays test lead connection, soil resistivity (p) test results and electrode spacing.

2-CLAMP TEST



The 2-Clamp method displays clamp connection resistance, test current and frequency.

DATA STORAGE



Memory Recall displays test results stored at a specific memory location.

WENNER TEST



The Wenner test displays test lead connection, soil resistivity (p) test results. electrode spacing and resistance.

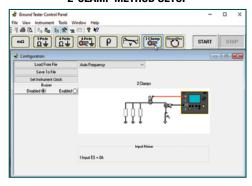
CAT. # DESCRIPTION

2135.48	Ground Resistance Tester Model 6471 (Digital, 3-Point, 4-Point, Clamp-on (SR182 probes not included), DataView® Software)
2135.49	Ground Resistance Tester Model 6471 (Digital, 3-Point, 4-Point, Clamp-on, (includes 2-SR182 probes), DataView® Software)
2135.50	Ground Resistance Tester Model 6471 Kit – 300 ft (CAT. #2135.49 and CAT. #2135.36)
2135.51	Ground Resistance Tester Model 6472 (Digital, 2-Point, 3-Point, 4-Point, Bond Test, DataView® software)
2135.53	Ground Resistance Tester Model 6472 Kit – 300 ft (CAT. #2135.51 and CAT. #2135.36)
2135.54	Ground Resistance Tester Model 6472 Kit – 500 ft (CAT. #2135.51 and CAT. #2135.37)
2135.60	Ground Resistance Tester Model 6471 Kit – 300 ft w/o Probes (CAT. #2135.48 and CAT. #2135.36)
2135.61	Ground Resistance Tester Model 6471 Kit – 500 ft w/o Probes (CAT. #2135.48 and CAT. #2135.37)

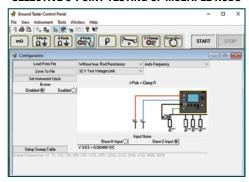
GROUND RESISTANCE TESTERS MULTIFUNCTION

GROUND TESTERS MODELS 6471 & 6472 — TYPICAL DATAVIEW® FUNCTIONAL DISPLAYS

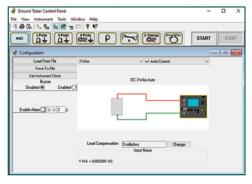
2-CLAMP METHOD SETUP



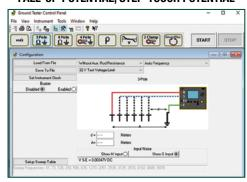
SELECTIVE 3-POINT TESTING OF MULTIPLE RODS



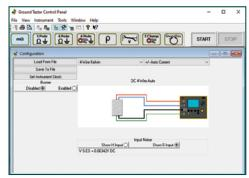
2-POINT-RESISTANCE



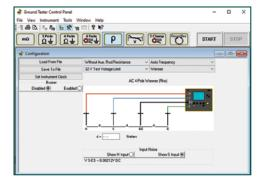
FALL-OF-POTENTIAL. STEP-TOUCH POTENTIAL



4-POINT-RESISTANCE



SOIL RESISTIVITY



OPTIONAL KITS

150 FT KIT

CAT. #2135.35 Test Kit for 3-Point testing includes carrying bag,

(2) 150 ft color-coded (red/blue) leads on spools, (2) 5 ft color-coded (red/blue) leads,

(1) 30 ft lead (green), (2) 14.5 in T-shaped auxiliary ground electrodes, a set of (5) spaded lugs and (1) 100 ft tape measure.

300 FT KIT

CAT. #2135.36 Test Kit for 4-Point testing includes carrying bag,

(2) 300 ft color-coded (red/blue) leads on spools,

(2) 5 ft color-coded (red/blue) leads,

(2) 100 ft hand-tied color-coded leads (green/black), (4) 14.5 in T-shaped auxiliary ground electrodes, a

set of (5) spaded lugs and (1) 100 ft tape measure.

500 FT KIT

CAT. #2135.37 Test Kit for 4-Point testing includes carrying bag,

(2) 500 ft color-coded (red/blue) leads on

spools, (2) 5 ft color-coded (red/blue) leads, (2) 100 ft hand-tied color-coded (green/black) leads, (1) 30 ft lead (green), (4) 14.5 in T-shaped auxiliary ground electrodes, a set of (5) spaded lugs and (1) 100 ft tape measure.

